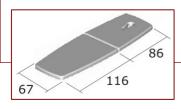
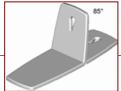
An excellent 2-section treatment couch, with an emphasis on treatment in a seated position. Also particularly suitable as a robust base for general examination of flexion and extension functions.

- 2-section support surface, with an extra long head section.
- The head section is large enough to support head and shoulders efficiently.
- The ergonomically designed facial opening makes it comfortable when lying in ventral position.
- The head section is supported by two pneumatic gas springs: maximum stability, GSP-worthy.







#### Standard features

- Central wheel-lifting mechanism with 4 casters.
- All sections gas spring supported.
- Gymna Stability Profile (GSP).
- Non slip feet.
- Cushions with padding of 40 mm.
- Breathing hole head section, incl. cushion.
- Cushions in a choice of 8 colours.
- Prepared for hip traction support.

### **Specifications**

Power supply : 110 - 240 VAC 50/60 Hz

or 100 VAC 50/60 Hz

Maximum consumption : 1,5 A
Insulation class : II
Moister resistance : IP 54
Classification : I

Conformity : CE according to the Medical

Devices Directive of the European Commission

93/42/EEG

Guarantee : 3 Years (upholstery 1 year)

# GSP

#### Ordering data - Duo Advanced



125.001 Electric Gymna peripheral switch



125.002 Electric footswitch



125.003 Hydraulic foot pump

## Accessories

122 405 Paper roll holder, attaches to undercarriage

105 823 Paper rolls (per 12 pieces)

121 409 Extra footswitch for height adjustment

125 652 Hand switch for height adjustment

107 819 Traction support for hips

120 040 Foot brace (lean back frame)

121 401 Gynaecological leg support

333 245 Traction device AutoTrac 460
121 434 Attachment frame for the AutoTrac 450/460

332 915 Foot end protector for cushion

Terry-cloth cover, stretch material (9 colours)

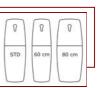
## Optional

121 404 Set brackets for fastening straps

121 402 Cushions 60 cm wide

121 403 Cushions 80 cm wide





Version number: 1.1